

SERIES 7200 FULL PORT FLANGED BALL VALVES 1/2"-12"



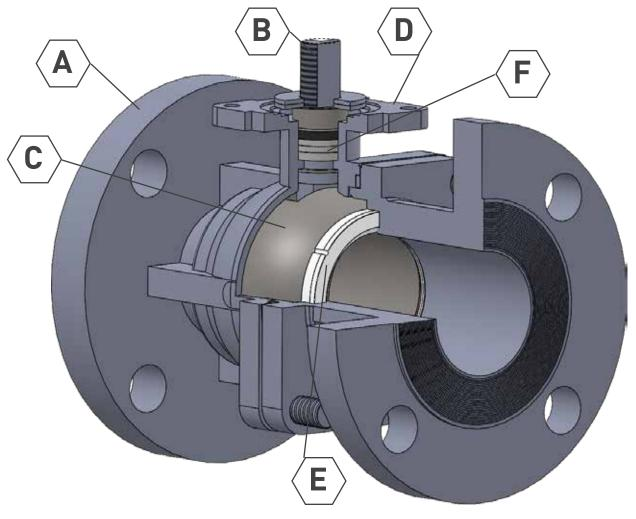








DESIGN FEATURES



[A] BODY

-Stainless Steel (A351-CF8M) -Carbon Steel (A216-WCB)

The Series 7200 ball valve features a two piece investment cast body, which allows the valve to be easily disassembled for repairs or replacements. Carbon steel valves are phosphate coated for corrosion resistance This design comes with flanges that conform to the ASME B16.5 standard and are available in ASME Class 150 and 300.

[B] ANTI-STATIC STEM

The stem is designed with an anti-static ball device that maintains constant metal contact with body and ball/stem assembly. This constant contact eliminates the possibility of static spark, if the body and pipe are properly grounded

[C] BALL

-316 Stainless Steel

Each investment cast Stainless Steel 316 ball is precision machined before being mirror polished to lower operating torque and extend seat life. The full port design ensures minimal pressure drop. A hole in the stem slot helps equalize pressure between the body cavity and the line media.

[D] ISO 5211 MOUNTING PLATE

The integrally cast mounting plate is designed to the ISO 5211 standard for the direct mounting of actuators, most gear operators and accessories.



Ball Valves

DESIGN FEATURES (CONTINUED)

[E] SEATS

-TFM* -RPTFE -PEEK -ALTA

The Series 7200 features double seats and a bi-directional seating design. Seats designs are bubble tight even at low temperatures or vacuum. The seats are designed to be field serviceable and replaceable.

[F] PACKING

-PTFE*

-Graphite

The packing offers proper alignment for the stem in the valve body and reduces the torque of the valve. The V-cup packing design offers great sealing properties with the stem and body. All packing sets are adjustable for long life and field replaceable. Firesafe and auxiliary secondary packings are available for extreme service

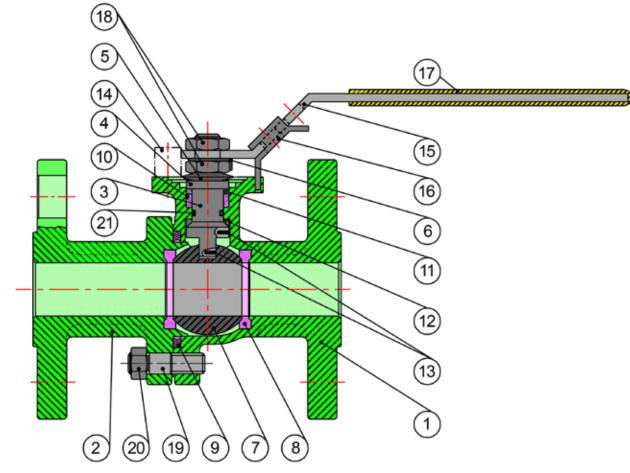
DESIGN STANDARDS

Size Range	1/2"-12" Double Flanged
Connections	ANSI B16.5 Class 150
	ANSI B16.5 Class 300
Design	ANSI B16.34
	NACE MR0175
	MSS-SP-110
	API 607 (when equipped with firesafe option)
Lay Length	ASME B16.10
Testing	API 598
	MSS SP-72
Leakage	ANSI FCI 70-2 Class VI
Shutoff	285 PSI CWP (Carbon Steel CL150)
	275 PSI CWP (Stainless Steel CL150)
	740 PSI CWP (Carbon Steel CL300)
	720 PSI CWP (Stainless Steel CL300)
Temperature	See Pressure/Temperature Table
Bonnet	ISO 5221

PAGE 3



MATERIALS OF CONSTRUCTION 1/2"-2"



ltem	Description	Materials Available	Standard			
1	Dedu	Carbon Steel	ASTM A216 WCB ⁽¹⁾			
I	Body	Stainless Steel 316	ASTM A351 CF8M			
2	Cap	Same as Body				
3	Stem	Stainless Steel 316	ASTM A276 316			
4	Packing Gland	Stainless Steel 304	ASTM A276 304			
5	Belleville Washer	Stainless Steel 304	Commercial			
6	Lock Washer	Stainless Steel 304	Commercial			
7	Ball	Stainless Steel 316	ASTM A351 CF8M			
		TFM ⁽²⁾⁽³⁾				
		RPTFE				
8	Seat	PEEK				
		ALTA				
		PTFE				
9	Body Seal	Spiral Wound Wire (S	S316/Graphite)			

Item	Description	Materials Available	Standard
10	Packing	RPTFE	Commercial
11	Packing Washer	50%PTFE/50%SS316	
12	Thrust Bearing	RPTFE	Commercial
13	Anti-Static Device	Stainless Steel 316	ASTM A276 316
14	Travel Stop	Stainless Steel 304	Commercial
15	Handle	Stainless Steel 304	Commercial
16	Lever Lock	Stainless Steel 304	Commercial
17	Handle Cover	Vinyl	Commercial
18	Stem Nut	Stainless Steel 304	ASTM A276 304
19	Dady Chud	Carbon Steel ^[2]	ASTM A193 B7
17	Body Stud	Stainless Steel 304 ^[3]	ASTM A193 B8
20	Body Nut	Same as Body Stud	
21	O-Ring	Viton	Commercial

1. Phosphate Coated

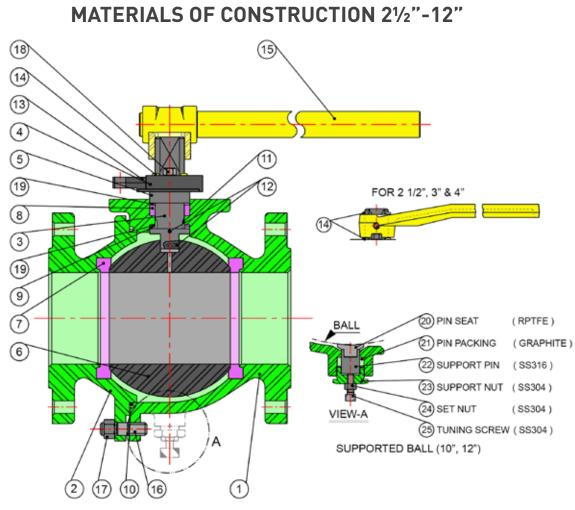
Standard material option for Carbon Steel Body valves
Standard material option for Stainless Steel Body valves

Additional material options available as special order

Valve Solutions, Inc

1205 Alpha Drive, Alpharetta, GA 30004 T: 770.740.0800 F: 770.740.8777 E: sales@valvesolutions.com





ltem	Description	Materials Available	Standard			
1	Carbon Steel*		ASTM A216 WCB ⁽¹⁾			
I	Body	Stainless Steel 316	ASTM A351 CF8M			
2	Cap	Same as Body				
3	Stem	Stainless Steel 304 ^[2]	ASTM A276 304			
3	Stem	Stainless Steel 316 ^[3]	ASTM A276 316			
4	Packing Gland	Same as Body				
	De elvin e Cleave	Carbon Steel ^[2]	Commercial			
5	Packing Sleeve	Stainless Steel 304 ⁽³⁾	Commercial			
6	Ball	Stainless Steel 316	ASTM A351 CF8M			
		TFM ⁽²⁾⁽³⁾				
		RPTFE				
7	Seat	PEEK				
		ALTA				
		PTFE				

ltem	Description	Materials Available	Standard	
8	Packing	RPTFE	Commercial	
9	Thrust Bearing	RPTFE	Commercial	
10	Body Seal	Spiral Wound Wire (SS	5316/Graphite)	
11	Stem Bearing	RPTFE		
12	Anti-Static Device	Stainless Steel 316	ASTM A276 316	
13	Travel Stop	Stainless Steel 304	Commercial	
14	Snap Ring	Stainless Steel 304	Commercial	
15	Handle	Head-Iron, Pipe-Carb	on Steel	
16	Pady Stud	Carbon Steel ^[2]	ASTM A193 B7	
10	Body Stud	Stainless Steel 304 ^[3]	ASTM A193 B8	
17	Body Nut	Same as Body Stud		
18	Gland Bolt	Same as Body Stud		
19	Packing Washer	50%PTFE/50%SS316		

1. Phosphate Coated

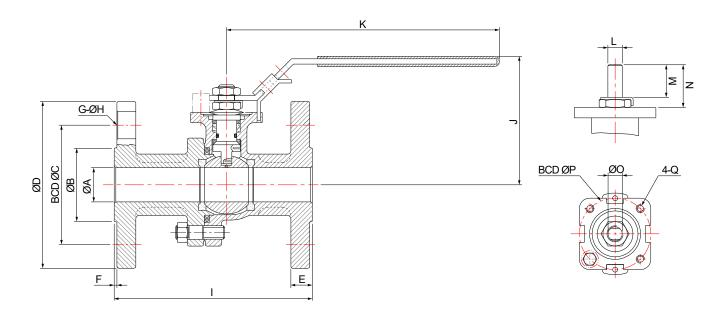
Standard material option for Carbon Steel Body valves
Standard material option for Stainless Steel Body valves

Additional material options available as special order

1205 Alpha Drive, Alpharetta, GA 30004 T: 770.740.0800 F: 770.740.8777 E: sales@valvesolutions.com



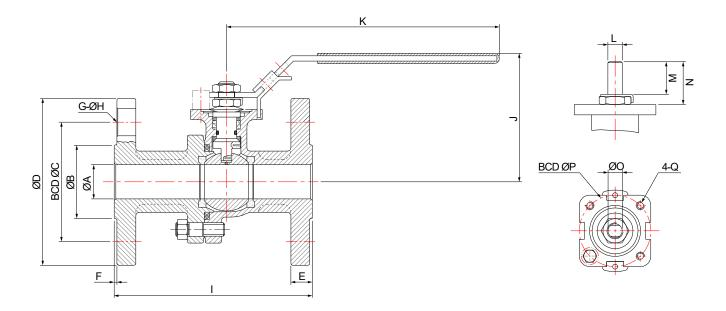
1/2"-2" CL150 DIMENSIONS



SIZE	Α	в	С	D	Е	F	G	н	1
1/2"	0.59	1.38	2.38	3.50	0.44	0.06	4	0.63	4.25
3/4	0.79	1.69	2.76	3.86	0.50	0.06	4	0.63	4.61
1"	0.98	2.01	3.13	4.25	0.56	0.06	4	0.63	5.00
11⁄4"	1.26	2.52	3.50	4.63	0.63	0.06	4	0.63	5.51
11/2"	1.50	2.87	3.88	5.00	0.69	0.06	4	0.63	6.50
2"	1.97	3.62	4.74	5.98	0.75	0.06	4	0.63	7.01
SIZE	J	к	L	М	N	0	IS0	Р	Q
SIZE 1/2"	J 2.60	K 6.50	L 0.25	M 0.31	N 0.55	0 0.37	ISO F04	P 1.65	Q M5x0.8
-	-		_			-			
1/2"	2.60	6.50	0.25	0.31	0.55	0.37	F04	1.65	M5x0.8
1/2" 3/4	2.60 2.91	6.50 6.50	0.25 0.25	0.31 0.31	0.55 0.55	0.37 0.37	F04 F04	1.65 1.65	M5x0.8 M5x0.8
1/2" 3/4 1"	2.60 2.91 3.43	6.50 6.50 7.87	0.25 0.25 0.31	0.31 0.31 0.43	0.55 0.55 0.75	0.37 0.37 0.43	F04 F04 F05	1.65 1.65 1.97	M5x0.8 M5x0.8 M6x1.0



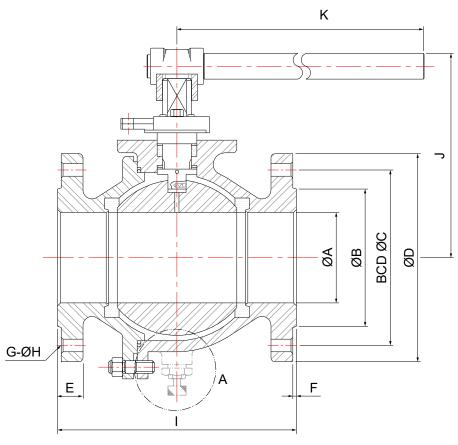
1/2"-2" CL300 DIMENSIONS

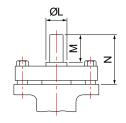


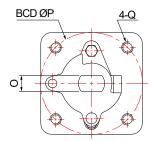
SIZE	Α	В	С	D	Е	F	G	н	1
1/2"	0.59	1.38	2.62	3.74	0.56	0.06	4	0.63	5.51
3/4	0.79	1.69	3.25	4.61	0.63	0.06	4	0.75	5.98
1"	0.98	2.01	3.50	4.88	0.69	0.06	4	0.75	6.50
11⁄4"	1.26	2.52	3.88	5.24	0.75	0.06	4	0.75	7.01
11⁄2"	1.50	2.87	4.51	6.14	0.81	0.06	4	0.87	7.48
2"	1.97	3.62	5.00	6.50	0.88	0.06	8	0.75	8.50
SIZE	J	к	L	М	N	0	IS0	Р	Q
SIZE 1/2"	J 2.60	К 6.50	L 0.25	M 0.31	N 0.55	0 0.37	IS0 F04	P 1.65	Q M5x0.8
	J 2.60 2.91					-			
1/2"		6.50	0.25	0.31	0.55	0.37	F04	1.65	M5x0.8
1/2" 3/4	2.91	6.50 6.50	0.25 0.25	0.31 0.31	0.55 0.55	0.37 0.37	F04 F04	1.65 1.65	M5x0.8 M5x0.8
¹ /2" ³ /4 1"	2.91 3.43	6.50 6.50 7.87	0.25 0.25 0.31	0.31 0.31 0.43	0.55 0.55 0.75	0.37 0.37 0.43	F04 F04 F05	1.65 1.65 1.97	M5x0.8 M5x0.8 M6x1.0

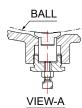


2¹/₂"-12" CL150 DIMENSIONS









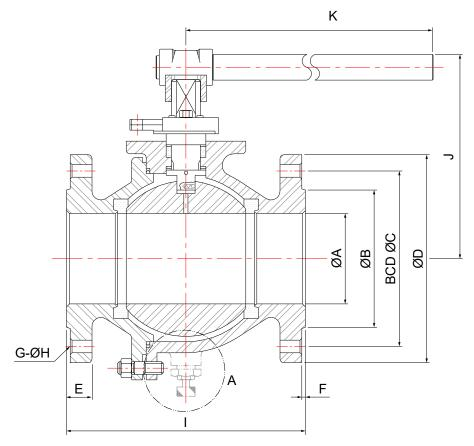
SUPPORTED BALL (10", 12")

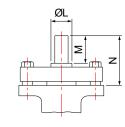
SIZE	Α	В	С	D	E	F	G	н	I.
21/2"	2.56	4.13	5.49	7.01	0.88	0.06	4	0.75	7.48
3"	2.99	5.00	6.00	7.48	0.94	0.06	4	0.75	7.99
4"	4.00	6.18	7.50	9.02	0.94	0.06	8	0.75	9.02
6"	5.98	8.50	9.51	10.98	1.00	0.06	8	0.87	15.51
8"	7.87	10.63	11.75	13.50	1.13	0.06	8	0.87	17.99
10"	9.84	12.76	14.25	15.98	1.19	0.06	12	0.98	20.98
12"	11.81	15.00	17.01	19.02	1.25	0.06	12	0.98	24.02

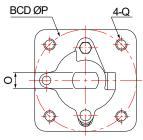
SIZE	J	К	L	М	Ν	0	IS0	Р	Q
21/2"	6.50	15.35	1.10	1.78	3.07	0.67	F10	4.02	M10x1.5
3"	6.54	15.35	1.10	1.78	3.07	0.67	F10	4.02	M10x1.5
4"	7.20	15.35	1.10	1.78	3.07	0.67	F10	4.02	M10x1.5
6"	11.22	25.59	1.71	1.65	3.58	1.02	F12	4.92	M12x1.75
8"	11.57	37.40	1.71	1.65	3.58	1.02	F12	4.92	M12x1.75
10"	14.65	43.31	1.97	2.13	3.86	1.38	F14	5.51	M16x2.0
12"	16.26	43.31	1.97	2.13	3.86	1.38	F14	5.51	M16x2.0

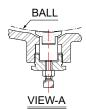


2¹/₂"-12" CL300 DIMENSIONS









SUPPORTED BALL (10", 12")

SIZE	Α	В	С	D	Е	F	G	н	I.
21/2"	2.56	4.13	5.87	7.48	1.00	0.06	8	0.87	9.49
3"	2.99	5.00	6.61	8.27	1.13	0.06	8	0.87	11.14
4"	4.00	6.18	7.87	10.00	1.25	0.06	8	0.87	12.01
6"	5.98	8.50	10.63	12.52	1.44	0.06	12	0.87	15.87
8"	7.87	10.63	12.99	15.00	1.63	0.06	12	0.98	19.76
10"	9.84	12.76	15.26	17.48	1.88	0.06	16	1.14	22.36
12"	11.81	15.00	17.76	20.51	2.00	0.06	16	1.26	25.51

SIZE	J	К	L	М	Ν	0	IS0	Р	Q
21/2"	6.22	15.35	1.10	1.78	3.07	0.67	F10	4.02	M10x1.5
3"	6.54	15.35	1.10	1.78	3.07	0.67	F10	4.02	M10x1.5
4"	7.20	15.35	1.10	1.78	3.07	0.67	F10	4.02	M10x1.5
6"	11.22	25.59	1.71	1.65	3.58	1.02	F12	4.92	M12x1.75
8"	12.72	37.40	1.71	1.65	3.58	1.02	F12	4.92	M12x1.75
10"	14.49	43.31	1.97	2.13	3.86	1.38	F14	5.51	M16x2.0
12"	16.06	43.31	1.97	2.13	3.86	1.38	F14	5.51	M16x2.0



VALVE WEIGHTS (LBS)

SIZE	CLASS 150	CLASS 300
1/2"	4	5
3/4"	5	7
1"	7	10
1¼"	9	13
11⁄2"	14	19
2"	21	25
21⁄2"	35	41
3"	45	59
4"	65	91
6"	168	241
8"	275	380
10"	540	703
12"	657	860

PAGE 10

FLOW COEFFICIENT (Cv)

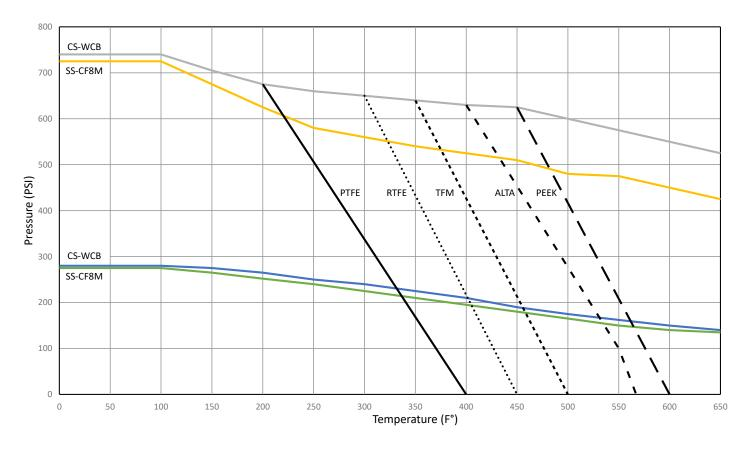
SIZE	Cv
1/2"	32
3/4"	60
1"	105
11⁄4″	105
11/2"	275
2"	500
21/2"	780
3"	1150
4"	2100
6"	5000
8"	9600
10"	15000
12"	21000

VALVE TORQUES (IN-LBF)

SIZE	CLASS 150	CLASS 300
1/2"	43	50
3/4"	75	85
1"	140	150
11⁄4"	204	225
11⁄2"	240	260
2"	395	460
21/2"	535	600
3"	725	1025
4"	1400	2250
6"	3600	5625
8"	5500	8000
10"	13500	15850
12"	17500	23600



SEAT PRESSURE/TEMPERATURE RATINGS



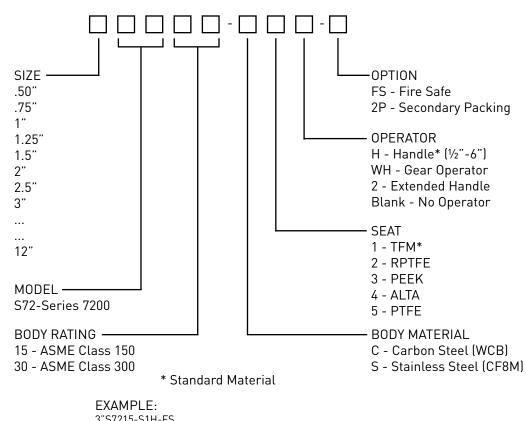
SEAT TEMPERATURE RATINGS

MATERIAL	TEMPERATURE RATING °F [°C]
TFM	-4°F to 500°F [-20°C to 260°C]
RPTFE	-4°F to 450°F [-20°C to 232°C]
PEEK	-4°F to 600°F [-20°C to 315°C]
ALTA	-4°F to 575°F [-20°C to 302°C]
PTFE	40°F to 250°F [4°C to 121°C]





PART NUMBER MATRIX



<u>3"S7215-S1H-FS</u> A 3" Series 7200, ASME Class 150, SS316 body, TFM seat, Handle operator, with firesafe accommodation

OTHER PART NUMBER INFORMATION

ASSEMBLIES

The part numbers above represent only the part number for the valve without any actuator or accessories. When purchased with an actuator as part of an assembly the entire part number will be formated as the valve part number, forward slash, then the actuator and accessory part numbers.

Example: 3"S7215-S1/C-SR160/ALS-100

The above valve is a 3" valve model S7215 with a C-SR160 spring return pneumatic actuator and ALS-100 switch-box

MANUAL OPERATORS

Sizes $\frac{1}{2}$ " to 6" are available with a locking lever operator, add a "H" suffix. Sizes 8" and larger are available with a worm gear and handwheel operator, add a "WH" suffix.



WARRANTY

This limited warranty applies in the United States to products manufactured by VSI, LLC. VSI, LLC. warrants the product purchased from it or its authorized reseller to be free from defects in material and workmanship under normal use during the two year warranty period from the date of its purchase. Other products not manufactured by VSI, LLC. which are provided as part of an assembly may carry additional warranties from that manufacturer or supplier.

During the warranty period, VSI, LLC. will repair or replace defective parts of the product, or, at VSI, LLC. sole option, issue a credit for the original purchase price of the product. Repaired or replaced product will be warranted hereunder only for the remaining portion of the original warranty period. All exchanged products under this Limited Warranty will become the property of VSI, LLC. A proper Return Material Authorization (RMA) number will have to be obtained for all products to be returned under this Limited Warranty. Any claim under this Limited Warranty must include a description of the problem encountered and any relevant information that may assist VSI, LLC. In the replication or resolution of the problem.


This Limited Warranty is transferable during its term to the end user of the product. Any transfer shall not extend or alter the terms of this Limited Warranty.

This Limited Warranty extends only to product purchased from VSI, LLC. or its authorized reseller and does not extend to any product that has been damaged or rendered defective as a result of (a) modification, repair, alteration or improper installation by any person other than VSI, LLC. or its authorized representative; (b) unreasonable or improper use or storage, use beyond rated conditions, operation other than per VSI, LLC. or the manufacturer's instructions, or being otherwise subjected to improper maintenance, negligence or accident; or (c) any use of the product after purchaser has knowledge of any defect in the product.

The warranties provided above are in lieu of and exclude all other warranties, statutory, express or implied, including without limitation any warranty or merchantability or fitness for a particular purpose. VSI, LLC. expressly disclaims all warranties not stated in this limited warranty. Any implied warranties that may be imposed by law are limited to the terms of this limited warranty.

VSI, LLC. warranty liability shall not exceed the original purchase price of the defective product. VSI, LLC. is not liable for any damages caused by the product or other products or the failure of the product or other products to perform, including any lost profits, lost savings, incidental or consequential damages. VSI, LLC. is not responsible for charges resulting from the removal and/or replacement of the product. VSI, LLC. is not liable for any claims made by third parties or by the purchaser for a third party. This limitation applies whether damages are sought, or a claim is made, under the Limited Warranty or as a tort claim, product liability claim, contract claim, or any other claim. This limitation cannot be waived by any person. This limitation of liability will be effective even if VSI, LLC. or its authorized representative has been advised by the purchaser of the possibility of such damages.

NOTES



Valve Solutions, Inc tel: 1 (770) 740 0800 fax: 1 (770) 740 8777 email: sales@valvesolutions.com

> As part of a process of on-going product development, VSI reserves the right to amend or change specifications without prior notice. Published data may be subject to change. For the latest version, visit our website at www.valvesolutions.com

www.ValveSolutions.com