



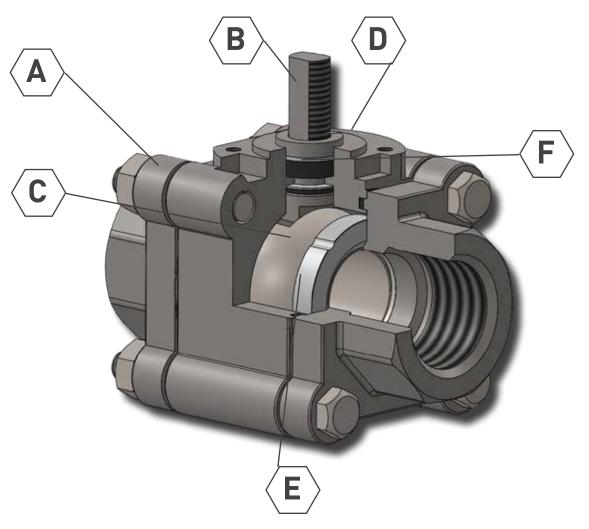








DESIGN FEATURES



[A] BODY

- -Stainless Steel (A351-CF8M)
- -Carbon Steel (A216-WCB)

The three piece body allows the valve to be easily disassembled. In addition, the body is designed for high pressure applications. Optional API 607 4th Edition Fire Safe Design available.

[B] ANTI-STATIC STEM

The stem is designed with an anti-static ball device that maintains constant metal contact with body and ball/stem assembly. This constant contact eliminates the possibility of static spark, if the body and pipe are properly grounded.

[C] BALL

-316 Stainless Steel

Each investment cast Stainless Steel 316 ball is precision machined before being mirror polished to lower operating torque and extend seat life. A hole in the stem slot helps equalize pressure between the body cavity and the line media.

[D] ISO 511 MOUNTING PLATE

The integrally cast mounting plate is designed to the ISO 5211 standard for the direct mounting of actuators, most gear operators and accessories.

DESIGN FEATURES (CONTINUED)

[E] SEATS

- -TFM*
- -RPTFE
- -PEEK
- -ALTA

The Series 7400 features double seats and a bi-directional seating design. Seats designs are bubble tight even at low temperatures or vacuum.

[F] PACKING

- -PTFE*
- -Graphite

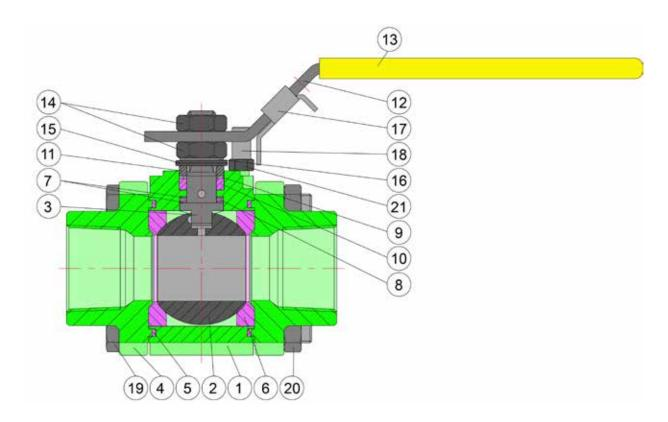
The packing offers proper alignment for the stem in the valve body and reduces the torque of the valve. The V-cup packing design offers great sealing properties with the stem and body. All packing sets are adjustable for long life and field replaceable. Firesafe and auxiliary secondary packings are available for extreme service

DESIGN STANDARDS

Size Range	1/4"-2"
Connections	NPT: ANSI B1.20.1
	SW: ANSI B16.11
	BW: ANSI B16.25
	FL: ANSI B16.5 CL150 or CL300
Design	ANSI B16.34
	NACE MR0175
	MSS-SP-110
	API 607 (when equipped with firesafe option)
Testing	API 598
	MSS SP-72
Leakage	ANSI FCI 70-2 Class VI
Shutoff	2000 PSI CWP (¼"-1")
	1500 PSI CWP (1¼"-2")
Temperature	See Pressure/Temperature Table
Mounting	ISO 5221



MATERIALS OF CONSTRUCTION



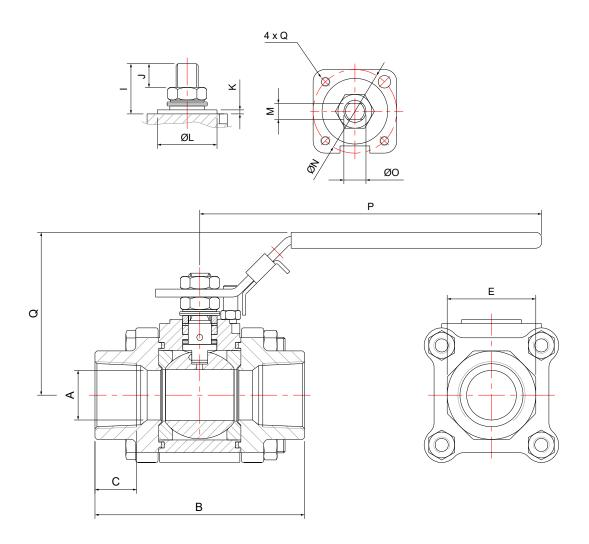
Item	Description	Materials Available	Standard
1	Dadu	Carbon Steel	ASTM A216 WCB ^[1]
ı	Body	Stainless Steel 316	ASTM A351 CF8M
2	Ball	Stainless Steel 316	ASTM A351 CF8M
3	Stem	Stainless Steel 316	ASTM A276 316
4	Сар	Same as Body	
5	Gasket	Graphite	Commercial
		TFM ⁽²⁾⁽³⁾	
		RPTFE	
6	Seat	PEEK	
		ALTA	
		PTFE	
7	Thrust Washer	RPTFE	Commercial
8	Thrust Washer	Graphite	Commercial
0	Dacking #1	RPTFE ⁽²⁾⁽³⁾	Commercial
9	Packing #1	Graphite	Commercial

Item	Description	Materials Available	Standard
10	Packing #2	Graphite	Commercial
11	Sleeve	Stainless Steel 304	Commercial
12	Lever	Stainless Steel 304	Commercial
13	Lever Cover	Vinyl	Commercial
14	Stem Nut	Stainless Steel 304	ASTM A276 304
15	Belleville Washer	Stainless Steel 304	Commercial
16	Lock Washer	Stainless Steel 304	Commercial
17	Lever Lock	Stainless Steel 304	Commercial
18	Lever Stop	Stainless Steel 304	Commercial
19	Dady Dalk	Carbon Steel ⁽²⁾	ASTM A193 B7
17	Body Bolt	Stainless Steel 304 ^[3]	ASTM A193 B8
20	Body Nut	Same as Body Bolt	
21	Lever Stop Nut	Stainless Steel 304	Commercial

- 1. Phosphate Coated
- Standard material option for Carbon Steel Body valves
 Standard material option for Stainless Steel Body valves Additional material options available as special order



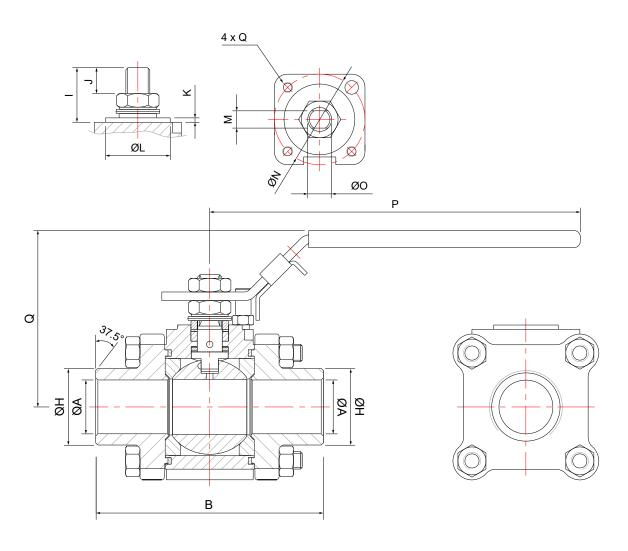
NPT DIMENSIONS - 7400



SIZE	A	В	C	- 1	J	K	L	M	N	0	Р	Q	R	IS0
1/4"	0.39	2.55	0.63	0.33	0.25	0.02	0.98	0.26	1.42	0.37	5.23	2.45	M5x0.8	F03
3/8"	0.39	2.55	0.63	0.33	0.25	0.02	0.98	0.26	1.42	0.37	5.23	2.45	M5x0.8	F03
1/2"	0.59	2.85	0.66	0.65	0.31	0.08	0.98	0.26	1.42	0.37	5.23	2.72	M5x0.8	F03
3/4"	0.79	3.36	0.71	0.70	0.35	0.08	0.98	0.26	1.42	0.37	5.23	2.89	M5x0.8	F03
1"	0.98	4.15	0.83	1.00	0.47	0.08	1.18	0.31	1.65	0.44	6.76	3.22	M5x0.8	F04
11/4"	1.26	4.37	0.87	1.02	0.46	0.08	1.18	0.31	1.65	0.44	6.76	3.42	M5x0.8	F04
11/2"	1.50	5.01	0.98	1.25	0.59	0.09	1.38	0.38	1.97	0.56	8.04	3.84	M6x1.0	F05
2"	1.97	5.72	1.07	1.13	0.61	0.07	2.17	0.47	2.76	0.74	8.35	5.00	M8x1.25	F07



BUTT WELD DIMENSIONS - 7401



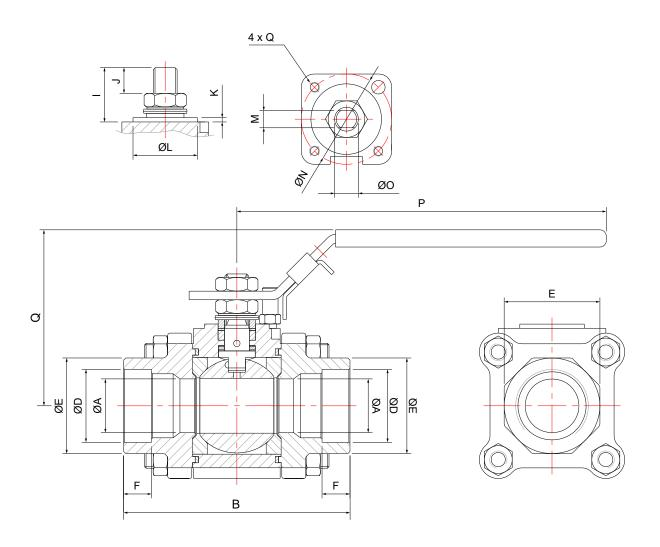
SIZE	Α	В	Н	- 1	J	K	L	М	N	0	Р	Q	R	IS0
1/4"	0.39	2.55	0.70	0.33	0.25	0.02	0.98	0.26	1.42	0.37	5.23	2.45	M5x0.8	F03
3/8"	0.39	2.55	0.70	0.33	0.25	0.02	0.98	0.26	1.42	0.37	5.23	2.45	M5x0.8	F03
1/2"	0.59	2.85	0.89	0.65	0.31	0.08	0.98	0.26	1.42	0.37	5.23	2.72	M5x0.8	F03
3/4"	0.79	3.36	1.07	0.70	0.35	0.08	0.98	0.26	1.42	0.37	5.23	2.89	M5x0.8	F03
1"	0.98	4.15	1.33	1.00	0.47	0.08	1.18	0.31	1.65	0.44	6.76	3.22	M5x0.8	F04
11/4"	1.26	4.37	1.69	1.02	0.46	0.08	1.18	0.31	1.65	0.44	6.76	3.42	M5x0.8	F04
11/2"	1.50	5.01	1.92	1.25	0.59	0.09	1.38	0.38	1.97	0.56	8.04	3.84	M6x1.0	F05
2"	1.97	5.72	2.41	1.13	0.61	0.07	2.17	0.47	2.76	0.74	8.35	5.00	M8x1.25	F07

E: sales@valvesolutions.com

Ball Valves



SOCKET WELD DIMENSIONS - 7402



SIZE	Α	В	D	Е	F	- 1	J	K	L	М	N	0	Р	Q	R	ISO
1/4"	0.39	2.55	0.56	1.16	0.39	0.33	0.25	0.02	0.98	0.26	1.42	0.37	5.23	2.45	M5x0.8	F03
3/8"	0.39	2.55	0.69	1.16	0.39	0.33	0.25	0.02	0.98	0.26	1.42	0.37	5.23	2.45	M5x0.8	F03
1/2"	0.59	2.85	0.85	1.18	0.39	0.65	0.31	0.08	0.98	0.26	1.42	0.37	5.23	2.72	M5x0.8	F03
3/4"	0.79	3.36	1.07	1.42	0.51	0.70	0.35	0.08	0.98	0.26	1.42	0.37	5.23	2.89	M5x0.8	F03
1"	0.98	4.15	1.33	1.75	0.51	1.00	0.47	0.08	1.18	0.31	1.65	0.44	6.76	3.22	M5x0.8	F04
11/4"	1.26	4.37	1.69	2.13	0.51	1.02	0.46	0.08	1.18	0.31	1.65	0.44	6.76	3.42	M5x0.8	F04
11/2"	1.50	5.01	1.92	2.36	0.51	1.25	0.59	0.09	1.38	0.38	1.97	0.56	8.04	3.84	M6x1.0	F05
2"	1.97	5.72	2.41	2.87	0.63	1.13	0.61	0.07	2.17	0.47	2.76	0.74	8.35	5.00	M8x1.25	F07



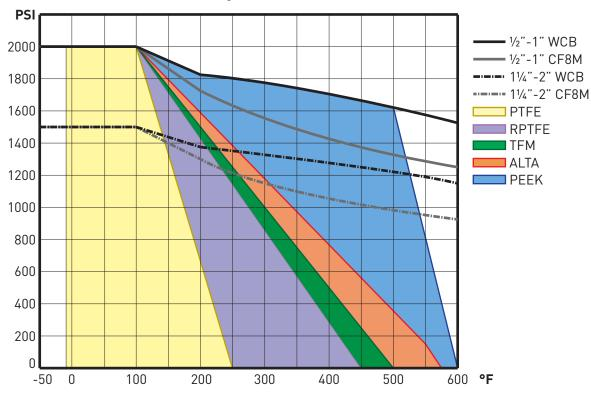
VALVE WEIGHTS

VALVE TORQUES

SIZE	POUNDS	KGS
1/4"	1.4	0.6
3/8"	1.7	0.8
1/2"	2.0	0.9
3/4"	3.0	1.4
1"	4.5	2.0
11/4"	6.1	2.8
11/2"	9.0	4.1
2"	15.6	7.1

SIZE	IN-LBF	Nm
1/4"	54	6.10
3/8"	54	6.10
1/2"	54	6.10
3/4"	77	8.75
1"	155	17.5
11/4"	275	31.0
11/2"	429	48.5
2"	626	70.7

SEAT PRESSURE/TEMPERATURE RATINGS

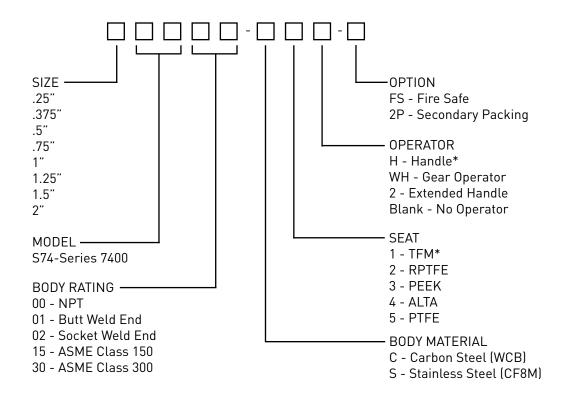


SEAT TEMPERATURE RATINGS

MATERIAL	TEMPERATURE RATING °F [°C]
TFM	-4°F to 500°F [-20°C to 260°C]
RPTFE	-4°F to 450°F [-20°C to 232°C]
PEEK	-4°F to 600°F [-20°C to 315°C]
ALTA	-4°F to 575°F [-20°C to 302°C]
PTFE	40°F to 250°F [4°C to 121°C]



PART NUMBER MATRIX



* Standard Material

EXAMPLE:

2"S7400-S1H-FS

A 2" Series 7400, NPT, SS316 body, TFM seat, Handle operator, with firesafe accommodation

OTHER PART NUMBER INFORMATION

ASSEMBLIES

The part numbers above represent only the part number for the valve without any actuator or accessories. When purchased with an actuator as part of an assembly the entire part number will be formated as the valve part number, forward slash, then the actuator and accessory part numbers.

Example: 2"S7400-S1/C-SR125/ALS-100

The above valve is a 2" valve model S7400 with a C-SR125 spring return pneumatic actuator and ALS-100 switch-box



WARRANTY

This limited warranty applies in the United States to products manufactured by VSI, LLC. VSI, LLC. warrants the product purchased from it or its authorized reseller to be free from defects in material and workmanship under normal use during the two year warranty period from the date of its purchase. Other products not manufactured by VSI, LLC. which are provided as part of an assembly may carry additional warranties from that manufacturer or supplier.

During the warranty period, VSI, LLC. will repair or replace defective parts of the product, or, at VSI, LLC. sole option, issue a credit for the original purchase price of the product. Repaired or replaced product will be warranted hereunder only for the remaining portion of the original warranty period. All exchanged products under this Limited Warranty will become the property of VSI, LLC. A proper Return Material Authorization (RMA) number will have to be obtained for all products to be returned under this Limited Warranty. Any claim under this Limited Warranty must include a description of the problem encountered and any relevant information that may assist VSI, LLC. in the replication or resolution of the problem.

This Limited Warranty is transferable during its term to the end user of the product. Any transfer shall not extend or alter the terms of this Limited Warranty.


This Limited Warranty extends only to products purchased from VSI, LLC. or its authorized reseller and does not extend to any product that has been damaged or rendered defective as a result of (a) modification, repair, alteration or improper installation by any person other than VSI, LLC. or its authorized representative; (b) unreasonable or improper use or storage, use beyond rated conditions, operation other than per VSI, LLC. or the manufacturer's instructions, or being otherwise subjected to improper maintenance, negligence or accident; or (c) any use of the product after purchaser has knowledge of any defect in the product.

The warranties provided above are in lieu of and exclude all other warranties, statutory, express or implied, including without limitation any warranty or merchantability or fitness for a particular purpose. VSI, LLC. expressly disclaims all warranties not stated in this limited warranty. Any implied warranties that may be imposed by law are limited to the terms of this limited warranty.

VSI, LLC. warranty liability shall not exceed the original purchase price of the defective product. VSI, LLC. is not liable for any damages caused by the product or other products or the failure of the product or other products to perform, including any lost profits, lost savings, incidental or consequential damages. VSI, LLC. is not responsible for charges resulting from the removal and/or replacement of the product. VSI, LLC. is not liable for any claims made by third parties or by the purchaser for a third party. This limitation applies whether damages are sought, or a claim is made, under the Limited Warranty or as a tort claim, product liability claim, contract claim, or any other claim. This limitation cannot be waived by any person. This limitation of liability will be effective even if VSI, LLC. or its authorized representative has been advised by the purchaser of the possibility of such damages.

NOTES

PAGE 10



Valve Solutions, Inc

tel: 1 (770) 740 0800

fax: 1 (770) 740 8777

email: sales@valvesolutions.com

www.ValveSolutions.com amend or cha prior notice. F

As part of a process of on-going product development, VSI reserves the right to amend or change specifications without prior notice. Published data may be subject to change. For the latest version, visit our website at www.valvesolutions.com